AC/DC 100W Enclosed Switching Power Supply SCHMID-SLM100-10Dxx, SLM100-10Dxx-Q Series

















- Universal 90 264VAC or 120 370VDC Input voltage
- High efficiency, high reliability and long life
- LED indicator for power on
- Output short circuit, over-current, over-voltage protection
- High I/O isolation test voltage up to 3000VAC
- Withstand 5G vibration test
- Operating altitude up to 5000m

SLM100-10Dxx series of power converter design features two isolated output versions, which can independently supply two different loads in the system that need to be isolated from each other. The products can be used in harsh working environments with an ambient temperature range from -30 $^{\circ}$ to +70 $^{\circ}$, without the need of a fan for further heat dissipation. In addition, the converters EMC immunity performance meets the requirements of IEC61000 standard and meet emission standard CISPR32/EN55032, class B without any external components, thus providing excellent EMC protection. The products also meet IEC/EN/UL62368, EN60335, GB4943 safety standards. The converters integrate a variety of protection features and offer a high-performance to low-cost ratio providing the best power solution for a variety of industries such as industrial control equipment, instrumentation and smart home and building equipment application.

Selection Guide									
Certification	Part No.*	Output Power	Rated Output Voltage and Current (Vo/Io)		Working Current Range*		Efficiency at	Max. Capacitive Load (µF)	
			Vo1/lo1	Vo2/lo2	lo1	lo2	230VAC (%) Typ.	Vo1	Vo2
BIS	SLM100-10D0524-30	97W	+5V/5.0A	+24V/3.0A	0.5-7.0A	0.3-3.5A	85	5000	3000
UKCA EN	SLM100-10D1224-20	96W	+12V/4.0A	+24V/2.0A	0.4-6.0A	0.2-3.0A	87	4000	2000

Note: 1.*Working current range: If any one of the 2 outputs arrive at the maximum current, the other output with 50% rated load, the total output power cannot exceed the rated power and working time < 3s, the output voltage accuracy of vo2 is ±8.0%; 2.*Use suffix "Q" for conformal coating

Input Specification	ons					
Item	Operating Conditions	Operating Conditions			Max.	Unit
Input Voltage Range	AC input	AC input			264	VAC
	DC input	DC input			370	VDC
Input Frequency		47		63	Hz	
l	115VAC			2.5		
Input Current	230VAC			1.5		
la a sala O sala a la	115VAC	Cold start		30	-	Α
Inrush Current	230VAC	Cold start		50	_	
Leakage Current	240VAC		<2.0mA			
Hot Plug			Unav	ailable		

Output Specifications								
Item	Operating Conditions	Min.	Тур.	Max.	Unit			
Output Voltage Accuracy		Vo1			±2	-		
	Full load range	Vo2	SLM100-10D0524-30	SLM100-10D0524-30		_		
		VOZ	SLM100-10D1224-20		±5.0	_		
		Vo1			±0.5	_		
Line Regulation	Full load		SLM100-10D0524-30		±2.0	_	%	
		Vo2	SLM100-10D1224-20	0D1224-20	±1.0	_		
	100/ 1000/	Vo1			±2.0	_		
Load Regulation	10% - 100% load (Balanced load)		SLM100-10D0524-30		±5.0	_		
	(balaricea loda)	Vo2	SLM100-10D1224-20		±5.0	_		

AC/DC 100W Enclosed Switching Power Supply

SLM100-10Dxx, SLM100-10Dxx-Q Series

20MHz bandwidth	Vo1			80	-	
		SLM100-10D0524-30	-	200	-	mV
(реак-реак value)	Vo2	SLM100-10D1224-20		150	-	
Vo1			_	±0.03		%/℃
Rated input voltage		SLM100-10D0524-30	4.75	-	5.50	VDC
		SLM100-10D1224-20	11.4	-	13.2	
Rated input voltage			-	-	2.0	s
115VAC			5		-	ms
230VAC			30		-	
			Refer to the working current range			
Recovery time <5s after the short circuit disappear			Hiccup, continuous, self-recover			
Dual output with balanced load			≥110%lo, self-recover			
SLM100-10D0524-30 SLM100-10D1224-20			5.75VDC≤Vo1≤6.75VDC (Output shut down)			
			13.8VDC≤Vo1≤15.8VDC (Output shut down)			
	(peak-peak value) Vo1 Rated input voltage Rated input voltage 115VAC 230VAC Recovery time <5s after Dual output with balance SLM100-10D0524-30	20MHz bandwidth (peak-peak value) Vo1 Rated input voltage Rated input voltage 115VAC 230VAC Recovery time <5s after the short of Dual output with balanced load SLM100-10D0524-30	20MHz bandwidth (peak-peak value) Vo2 SLM100-10D0524-30 SLM100-10D1224-20 Vo1 SLM100-10D0524-30 SLM100-10D0524-30 SLM100-10D1224-20 Rated input voltage SLM100-10D1224-20 115VAC 230VAC Recovery time <5s after the short circuit disappear	20MHz bandwidth (peak-peak value) Vo2 SLM100-10D0524-30 Vo1 Rated input voltage SLM100-10D0524-30 4.75 SLM100-10D1224-20 11.4 Rated input voltage 115VAC 5 230VAC 30 Recovery time <5s after the short circuit disappear	20MHz bandwidth (peak-peak value) Vo2 SLM100-10D0524-30 200 SLM100-10D1224-20 150 Vo1 Rated input voltage SLM100-10D0524-30 4.75 SLM100-10D1224-20 11.4 Rated input voltage SLM100-10D1224-20 5 115VAC 5 230VAC Refer to the work Recovery time <5s after the short circuit disappear Dual output with balanced load SLM100-10D0524-30 5.75VDC≤Vo1≤6.75VI	20MHz bandwidth (peak-peak value) Vo2 SLM100-10D0524-30 200 SLM100-10D1224-20 150 Vo1 Rated input voltage SLM100-10D0524-30 4.75 5.50 SLM100-10D1224-20 11.4 13.2 Rated input voltage 2.0 115VAC 5 2.0 115VAC 5 Refer to the working current recovery time <5s after the short circuit disappear Dual output with balanced load SLM100-10D0524-30 5.75VDC ≤Vo1≤6.75VDC (Output state)

Note: 1.*The "Tip and barrel method" is used for ripple and noise test, output parallel 47uF electrolytic capacitor and 0.1uF ceramic capacitor, please refer to Enclosed Switching Power Supply Application Notes for specific information;

2.*When Vol working in the adjustable range, the output power please refer to power derating curve and should not be exceed the rated output power.

Genera	l Specificatio	ons							
Item	·	Operating Conditions		Min.	Тур.	Max.	Unit		
Isolation Inp	Input - output		3000	-		VAC			
	Input - 🕀		2000	-					
	Output - 🕀	Electric Strength Test for 1min.,	500	-					
	Vo1 - Vo2		500	-		VDC			
	Input - output	Environment temperature: 25±	Environment temperature: 25±5°C, Relative humidity: <95%RH, non-condensing						
Insulation Resistance	Input - 🕀	Relative humidity: <95%RH, no					$\mathbf{M} \Omega$		
Output - (1)		Testing voltage: 500VDC	Testing voltage: 500VDC				1		
Operating T	emperature			-30		+70	°C		
Storage Tem	nperature			-40		+85			
Operating H	lumidity	Non condonsing	20		90	%RH			
Storage Hur	midity	Non-condensing		10			95		
		Input voltage derating	90VAC -115VAC	0.8	-		%/VAC		
			115VAC - 264VAC	0	-				
Dayyar Dayar	#!		120VDC -160VDC	0.5	-				
Power Dera	iing		160VDC - 370VDC	0	-		%/VDC		
		Operating temperature	-30°C to +40°C	0	-		0/ 1%		
		derating	+40 °C to +70 °C	2.0	-		%/℃		
Safety Standard				EN/BS EN 62	art 1) Safety / 2368-1 (Repo er to IEC/UL6: GB4943.1	ort)			
Safety Class	1					CLASS I			
MTBF		MIL-HDBK-217F@25℃	25°C >300,000 h						

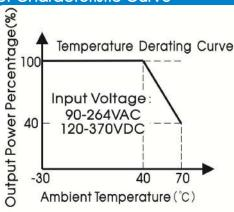
Physical Specifications					
Case Material	Metal (AL1100, SGCC)				
Dimension	159.00 x 97.00 x 30.00 mm				
Weight	415g (Typ.)				
Cooling Method	Free air convection				

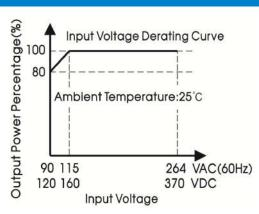
AC/DC 100W Enclosed Switching Power Supply

SLM100-10Dxx, SLM100-10Dxx-Q Series

EMC Specific	cations					
	CE	CE CISPR32/EN55032 CLASS B				
Emissions	RE	CISPR32/EN55032	CISPR32/EN55032 CLASS B			
	Harmonic current	IEC/EN61000-3-2	0-3-2 CLASS A			
	ESD	IEC/EN61000-4-2	Contact ±6KV/Air ±8KV	perf. Criteria A		
	RS	IEC/EN61000-4-3	10V/m	perf. Criteria A		
	EFT	IEC/EN61000-4-4	±2KV	perf. Criteria A		
Immunity	Surge	IEC/EN61000-4-5	line to line ±2KV/line to ground ±4KV	perf. Criteria A		
	CS	IEC/EN61000-4-6	10 Vr.m.s	perf. Criteria A		
	Voltage dips, short interruptions and voltage variations	IEC/EN61000-4-11	0%, 70%	perf. Criteria B		

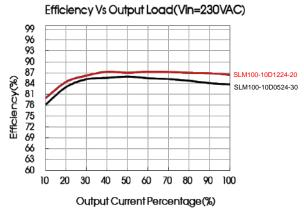
Product Characteristic Curve

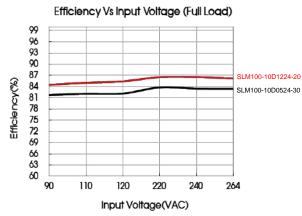




Note: 1. With an AC input voltage between 90-115VAC and a DC input between 120-160VDC the output power must be derated as per the temperature derating curves;

2. This product is suitable for applications using natural air cooling; for applications in closed environment please consult SCHMID-M FAE.

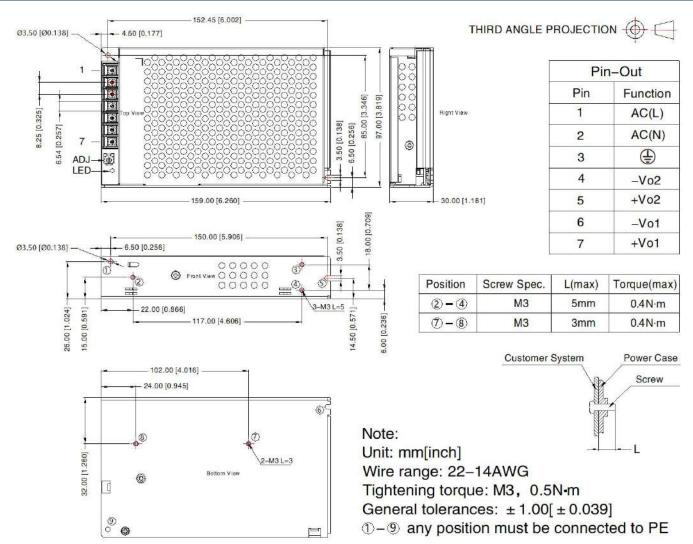




AC/DC 100W Enclosed Switching Power Supply

SLM100-10Dxx, SLM100-10Dxx-Q Series

Dimensions and Recommended Layout



Note:

- 1. Unless otherwise specified, parameters in this datasheet were measured under the conditions of Ta=25°C, humidity<75%RH with nominal input voltage and rated output load;
- 2. All index testing methods in this datasheet are based on our company corporate standards;
- 3. In order to improve the efficiency, there will be audible noise generated when work at light load, but it does not affect product performance and reliability;
- 4. We can provide product customization service, please contact our technicians directly for specific information;
- 5. Products are related to laws and regulations: see "Features" and "EMC";
- 6. The out case needs to be connected to PE () of system when the terminal equipment in operating;
- 7. CAUTION: Double pole, neutral fusing. Disconnect mains before servicing."/"ATTENTION: Double pôle/fusible sur le neutre. Débrancher lalimentation avant lentretien;
- 8. Our products shall be classified according to ISO14001 and related environmental laws and regulations, and shall be handled by qualified units;
- 9. The power supply is considered a component which will be installed into a terminal equipment. All EMC tests should be confirmed with the final equipment. Please consult our FAE for EMC test operation instructions.